K&F CA 1001 – **SP**





- 2-way full-range system with integrated driver and power amplifier technology
- 10" low-mid chassis
- 1" high-frequency driver on a rotatable 85° x 55° CD horn
- 124 dB max. SPL

The CA 1001 – SP is an active plug-and-play full-range system for high-quality assertive sound reinforcement in near field to medium listening distances.

As the smallest model of the SP Series, the CA 1001 – SP is extremely flexibly applicable as, for example, a discreet P.A. system for individual use, in combination with subwoofers as a centre and offset speaker, or as a compact stage monitor. As compared to its compact dimensions, the CA 1001 system possesses astounding low-range qualities.

The system electronics contain the completely noiseless convection-cooled and highly efficient digital 1 kW Class D power amp and take care of the specific basic equalisation. Optimum operating safety is provided by the limiter section with its RMS limiter in feed-forward configuration, followed by the peak limiter in feed-back design. Thus equipped one can do without an additional controller.

The convincing total concept of the active CA 1001 – SP is supplemented by the multifunctional enclosure with an inconspicuously integrated handle groove and a steep monitor angle of 54° which makes it especially well-suited for small stages. A total of 7 thread inserts are available for mounting on a stand and with adjustable speaker mounts or U-mounts. The unobtrusive and practical design of the system is ideally suited for permanent installations and for mobile uses.

The outstanding sound qualities combined with the high flexibility, simple handling, and phenomenal power capabilities help make the CA 1001 – SP a highly flexible tool in the top class of professional active speaker systems.

K&F CA 1001 – SP	
Design	2-way full-range system with integrated driver and power amplifier technology, bass reflex tuning
Frequency response -10 dB	53 Hz – 20 kHz (FILTERS 'OFF')
Frequency response -10 dB	82 Hz – 19 kHz (FILTERS 'OFF') 73 Hz – 19 kHz (FILTERS 'ON')
Coverage angles nominal	85° x 55° (hor. x vert.), rotatable horn
Max. SPL	124 dB (SPL peak/1 m)
Components	1" high freqency driver with 45 mm titanium dome on CD horn 10" low-mid chassis
Connectors	LINE IN: XLR 3 pin female LINE OUT: XLR 3 pin male, parallel with LINE IN Pin 1=ground/Pin 2=+signal/Pin 3=-signal Neutrik PowerCon lockable, 1 input, 1 x output
Input Module	
Input sensitivity	+6 dB/1.55 Vrms for rated output
Input impedance	50 kΩ (balanced/unbalanced)
Common mode rejection	Min.: 74 dB, typical: 90 dB
Controls	Level control ±6 dB, bypass switch for the active filters (for operations with K&F System Controller), ground lift switch
Display	Bi-coloured LED: green=Power On, red=Limit/Protect
Driver circuit	High pass 45 Hz (-3 dB), 24 dB/octave (FILTERS 'ON'), Phase correction, frequency equalisation (EQ), peak limiter, RMS limiter
Amplifier Module	
Туре	Class D
Power	1000 W @ 8 Ω (EIAJ)
Power Power bandwidth	1000 W @ 8 Ω (EIAJ) 10 Hz to 30 kHz
Power bandwidth Damping factor	1000 W @ 8 Ω (EIAJ) 10 Hz to 30 kHz >500 (100 Hz), >100 (10 kHz)
Power Power bandwidth Damping factor S/N ratio	1000 W @ 8 Ω (EIAJ) 10 Hz to 30 kHz >500 (100 Hz), >100 (10 kHz) >105 dB (A)
Power bandwidth Damping factor	1000 W @ 8 Ω (EIAJ) 10 Hz to 30 kHz >500 (100 Hz), >100 (10 kHz)
Power Power bandwidth Damping factor S/N ratio Cooling	1000 W @ 8 Ω (EIAJ) 10 Hz to 30 kHz >500 (100 Hz), >100 (10 kHz) >105 dB (A) Air convection (without fan) Short circuit, over-temperature, clipping,
Power Power bandwidth Damping factor S/N ratio Cooling Protection circuits	1000 W @ 8 Ω (EIAJ) 10 Hz to 30 kHz >500 (100 Hz), >100 (10 kHz) >105 dB (A) Air convection (without fan) Short circuit, over-temperature, clipping, overload
Power Power bandwidth Damping factor S/N ratio Cooling Protection circuits Supply voltage	1000 W @ 8 Ω (EIAJ) 10 Hz to 30 kHz >500 (100 Hz), >100 (10 kHz) >105 dB (A) Air convection (without fan) Short circuit, over-temperature, clipping, overload 230 V version: AC 195 – 250 V, 50/60 Hz 115 V version: AC 95 – 125 V, 50/60 Hz @ 230 V: 1,25 A @ 115 V: 2,5 A
Power Power bandwidth Damping factor S/N ratio Cooling Protection circuits Supply voltage alternative	1000 W @ 8 Ω (EIAJ) 10 Hz to 30 kHz >500 (100 Hz), >100 (10 kHz) >105 dB (A) Air convection (without fan) Short circuit, over-temperature, clipping, overload 230 V version: AC 195 – 250 V, 50/60 Hz 115 V version: AC 95 – 125 V, 50/60 Hz
Power Power bandwidth Damping factor S/N ratio Cooling Protection circuits Supply voltage alternative Power consumption nominal	1000 W @ 8 Ω (EIAJ) 10 Hz to 30 kHz >500 (100 Hz), >100 (10 kHz) >105 dB (A) Air convection (without fan) Short circuit, over-temperature, clipping, overload 230 V version: AC 195 – 250 V, 50/60 Hz 115 V version: AC 95 – 125 V, 50/60 Hz @ 230 V: 1,25 A @ 115 V: 2,5 A
Power Power bandwidth Damping factor S/N ratio Cooling Protection circuits Supply voltage alternative Power consumption nominal Burst current (Irms/<500 ms)	1000 W @ 8 Ω (EIAJ) 10 Hz to 30 kHz >500 (100 Hz), >100 (10 kHz) >105 dB (A) Air convection (without fan) Short circuit, over-temperature, clipping, overload 230 V version: AC 195 – 250 V, 50/60 Hz 115 V version: AC 95 – 125 V, 50/60 Hz @ 230 V: 1,25 A @ 115 V: 2,5 A @ 230 V: 7 A @ 115 V: 14 A @ 230 V: 200 mA @ 115 V: 400 mA
Power Power bandwidth Damping factor S/N ratio Cooling Protection circuits Supply voltage alternative Power consumption nominal Burst current (Irms/<500 ms) Idle Current	1000 W @ 8 Ω (EIAJ) 10 Hz to 30 kHz >500 (100 Hz), >100 (10 kHz) >105 dB (A) Air convection (without fan) Short circuit, over-temperature, clipping, overload 230 V version: AC 195 – 250 V, 50/60 Hz 115 V version: AC 95 – 125 V, 50/60 Hz @ 230 V: 1,25 A @ 115 V: 2,5 A @ 230 V: 7 A @ 115 V: 14 A
Power Power bandwidth Damping factor S/N ratio Cooling Protection circuits Supply voltage alternative Power consumption nominal Burst current (Irms/<500 ms) Idle Current	1000 W @ 8 Ω (EIAJ) 10 Hz to 30 kHz >500 (100 Hz), >100 (10 kHz) >105 dB (A) Air convection (without fan) Short circuit, over-temperature, clipping, overload 230 V version: AC 195 – 250 V, 50/60 Hz 115 V version: AC 95 – 125 V, 50/60 Hz @ 230 V: 1,25 A @ 115 V: 2,5 A @ 230 V: 7 A @ 115 V: 14 A @ 230 V: 200 mA @ 115 V: 400 mA Multi-purpose enclosure out of 15 mm multiplex with highly resistable structured paint (PU) in RAL 9005 (black) or RAL 9010 (white), 54° monitor angle, 1 ergonomic handle, 5 x M10 and 2 x M8 thread inserts, ball proof steel grille with exchangeable, acoustic foam (black with RAL 9005 or light
Power Power bandwidth Damping factor S/N ratio Cooling Protection circuits Supply voltage alternative Power consumption nominal Burst current (Irms/<500 ms) Idle Current Enclosure	1000 W @ 8 Ω (EIAJ) 10 Hz to 30 kHz >500 (100 Hz), >100 (10 kHz) >105 dB (A) Air convection (without fan) Short circuit, over-temperature, clipping, overload 230 V version: AC 195 – 250 V, 50/60 Hz 115 V version: AC 95 – 125 V, 50/60 Hz @ 230 V: 1,25 A @ 115 V: 2,5 A @ 230 V: 7 A @ 115 V: 14 A @ 230 V: 200 mA @ 115 V: 400 mA Multi-purpose enclosure out of 15 mm multiplex with highly resistable structured paint (PU) in RAL 9005 (black) or RAL 9010 (white), 54° monitor angle, 1 ergonomic handle, 5 x M10 and 2 x M8 thread inserts, ball proof steel grille with exchangeable, acoustic foam (black with RAL 9005 or light grey with RAL 9010) in front of the grille
Power Power bandwidth Damping factor S/N ratio Cooling Protection circuits Supply voltage alternative Power consumption nominal Burst current (Irms/<500 ms) Idle Current Enclosure	1000 W @ 8 Ω (EIAJ) 10 Hz to 30 kHz >500 (100 Hz), >100 (10 kHz) >105 dB (A) Air convection (without fan) Short circuit, over-temperature, clipping, overload 230 V version: AC 195 – 250 V, 50/60 Hz 115 V version: AC 95 – 125 V, 50/60 Hz @ 230 V: 1,25 A @ 115 V: 2,5 A @ 230 V: 7 A @ 115 V: 14 A @ 230 V: 200 mA @ 115 V: 400 mA Multi-purpose enclosure out of 15 mm multiplex with highly resistable structured paint (PU) in RAL 9005 (black) or RAL 9010 (white), 54° monitor angle, 1 ergonomic handle, 5 x M10 and 2 x M8 thread inserts, ball proof steel grille with exchangeable, acoustic foam (black with RAL 9005 or light grey with RAL 9010) in front of the grille 313 x 520 x 307 mm
Power Power bandwidth Damping factor S/N ratio Cooling Protection circuits Supply voltage alternative Power consumption nominal Burst current (Irms/<500 ms) Idle Current Enclosure Dimensions (W x H x D) Weight	1000 W @ 8 Ω (EIAJ) 10 Hz to 30 kHz >500 (100 Hz), >100 (10 kHz) >105 dB (A) Air convection (without fan) Short circuit, over-temperature, clipping, overload 230 V version: AC 195 – 250 V, 50/60 Hz 115 V version: AC 95 – 125 V, 50/60 Hz @ 230 V: 1,25 A @ 115 V: 2,5 A @ 230 V: 7 A @ 115 V: 14 A @ 230 V: 200 mA @ 115 V: 400 mA Multi-purpose enclosure out of 15 mm multiplex with highly resistable structured paint (PU) in RAL 9005 (black) or RAL 9010 (white), 54° monitor angle, 1 ergonomic handle, 5 x M10 and 2 x M8 thread inserts, ball proof steel grille with exchangeable, acoustic foam (black with RAL 9005 or light grey with RAL 9010) in front of the grille 313 x 520 x 307 mm 20,8 kg RAL 9005 (black) RAL 9010 (white)

¹ Abgekündigt zum Oktober 2015

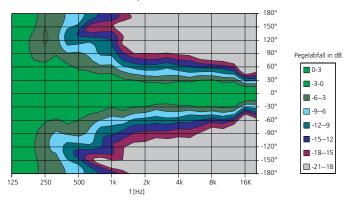


K&**F** CA 1001 – **SP**

- 'FILTERS OFF

10000 20000

Horizontal radiation pattern

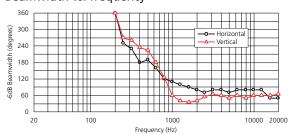


105 95 (a) 85

Beamwidth vs. frequency

100

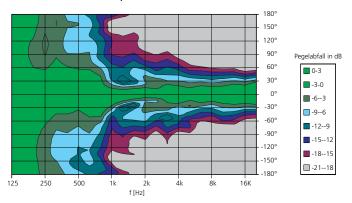
Frequency response 'on axis'



1000

Frequency (Hz)

Vertical radiation pattern

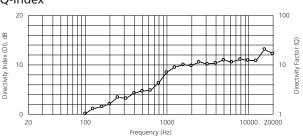


Q-Index

SPL

75

20



All measurements under free field conditions. Frequency diagrams 1/6 octave averaged, radiation and polar pattern 1/3 octave averaged. The manufacturer reserves the right to make product alterations to improve product quality without prior notice. Errors excepted.

